5th Global Forum on Gender Statistics

United Nations Statistics Division Aguascalientes, 3-5 November 2014

Session 8: Data revolution and gender statistics – filling gender data gaps

Gender Statistics

UN ESCWA



Background

- Gender Programme since 1998
- 1998-2006 compiling & disseminating sexdisaggregated data & gender indicators
- Arab countries produced W&M
- In 2006 shift with the first IAEG-GS for Arab countries

Arab GIsIn Framework

 2006 IAEG –GS in Arab Countries discussed proposed framework, 2009 published, Revised in 2014

- 3D customized localized framework -links MDGs with 12 areas of BPoA
- Based on regional priority issues
- Quantitative & Qualitative indicators

Individuality Objects Aproposed Strategy of the Proposition of the Pro	Gender Statistics Framework	 User-producer dialogue IAEG GS 2006 - 2015 Regional GS 3D Framework 2009 Assessment of data availability 2010-12 Revision of regional GS framework 2014-15 National GS Frameworks 2014-2017 Glossary of gender terms 2011-2013 Gender in MDGs 2009 Regional Metadata Handbook 2012-13
	Technical Guidelines	 VAW Tool kit -manual 2012 Time Use Statistics- knowledge sharing site Guidelines for Developing GS Frameworks 2014 Guidelines G2G Analysis 2015 Gender in Policy
	Data	 Gender in Figures 2011-13 Dashboard 2013 Gender in Figures + Analysis 2014 -15 Country Profiles 2015 National GS Databases 2015 -2016
	Ca	pacity Building

Regional Programme



Gender Statistics

- User-producer dialogue IAEG GS 2006
- Regional GS 3D Framework 2009
- Assessment of data availability 2010-12
- Revision of Framework 2014
- Framework National GS Frameworks 2014-2017
 - Glossary of gender terms 2011-2013

Aligning ESCWA with Global Framework, 2014

UNSD	GIsIn ESCWA	Regional Minimum Set of GS Indicators Quantitative			
			Tier I	Tier II	Tier III
Economy, povert	ty and hunger				
<u>Hunger</u>					
х	1.4.1	Prevalence of underweight children underfive years of age, in percentage	All		
х	1.4.2	Women and men below minimum level of dietary energy consumption, in percentage	All		Qatar
<u>Economy</u>					
1 Tier II	3.1.8	Average number of hours spent on unpaid domestic work by sex (Note: separate housework and child care if possible)	Palestine, Tunis, Morocco, Qatar, Iraq, Oman		All
2 Tier II	New	Average time (number of hours) spent on paid and unpaid (domestic work and caring for children and elderly) combined (total work burden)	Palestine, Tunis Morocco, Qatar, Iraq, Oman, SA		All
3 Tier I	New	Labor force participation rate for persons aged 15-24 and 15+, (economic activity rate) 15+, in percentage	All		

- Comprehensive framework that meets the monitoring and reporting requirements at all levels.
- Framework includes 107 indicators Quant&Qual
- 92 quantitative indicators
 - 50 indicators available (Tier I);
 - 17 indicators to be made available in near future (Tier II),
 - 25 indicators to be collected using new tools (Tier III)
- 15 qualitative indicators available (Tier I)
- Update yielded
 - Addition of new indicators
 - Deletion of some indicators
- 12 Domains; including 3 not in Global framework
 - Women in armed conflict
 - Women & environment
 - Women and the media
- Includes indictors on poverty and hunger not in Global framework

Domain	Sub-domain	Regional Minimum Set of GS Indicators	Tier I	Tier II	Tier III
Economy	, poverty and hunger	29	12	6	11
	Poverty	6		4	2
Hunger		2	2		
Economy		21	10	2	9
Education and literacy		15	15		
Health		21	11	6	4
Public life, decision-making, and empowerment		9	8	1	
Human rights (women and girl child)		12	4		8
	Environment	2		2	
	Media	2		2	
Women in armed conflict		2			2
Tot	tal Quantitative	92	50	17	25
Total Qualitative			15		
Total			65		
			8	2	

Regional Programme

• Gender in MDGs 2009 **Technical Guidelines**



Home

ACKNOWLEDGMENTS

PREFACE

INTRODUCTION

GENDER AND THE DEVELOPMENT AGENDA

CURRENT PRACTICES IN ENGENDERING THE MONITORING AND REPORTING OF MILLENNIUM DEVELOPMENT GOALS

GENDER IN ARAB MILLENNIUM DEVELOPMENT GOAL REPORTS

DATA SOURCES FOR COMPILING GENDER STATISTICS

"G IS IN" FRAMEWORK: PROPOSED GENDER ISSUES AND GENDER-SENSITIVE INDICATORS FOR ARAB COUNTRIES

TOWARDS MORE GENDER-RESPONSIVE MONITORING AND REPORTING


CONCLUDING REMARKS

END NOTES

WALL CHART

CONTACT US

INFORMATION GUIDE FOR ARAB MILLENNIUM DEVELOPMENT GO.
REPORTS

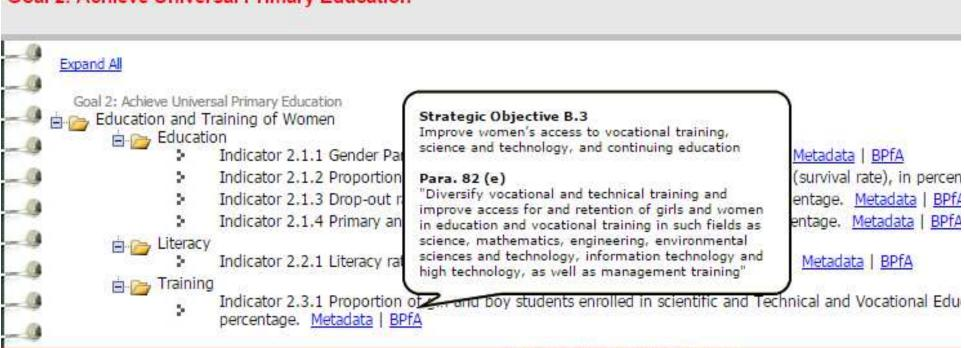


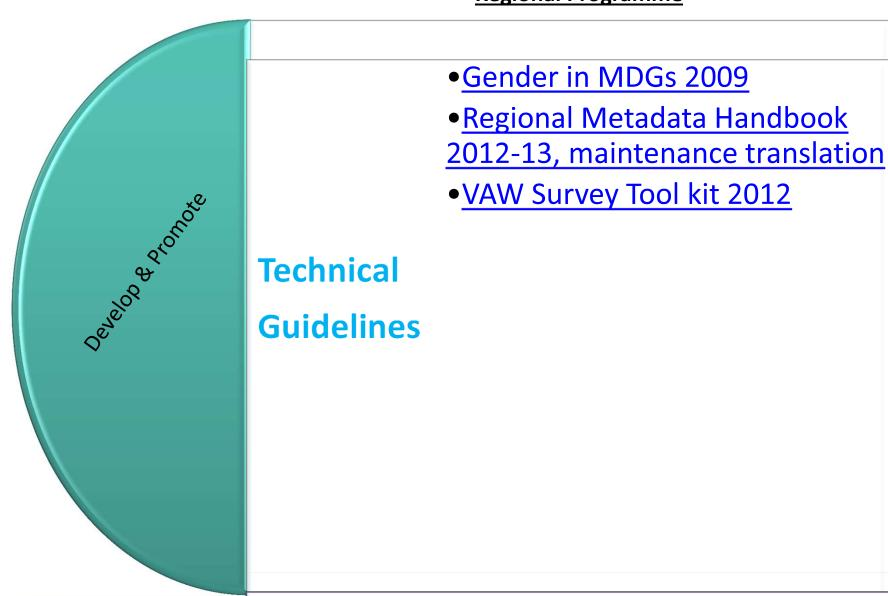


a.un.org/divisions/projects/GISINHANDBOOK/index.asp?goal=2



Goal 2: Achieve Universal Primary Education







نموذج استبيان قياس العنف ضد المرأة: أدوات التنفيذ

مقدمة

شكر وتقدير

نموذج استسان العنف ضد المرأة: أدوات التنفيذ

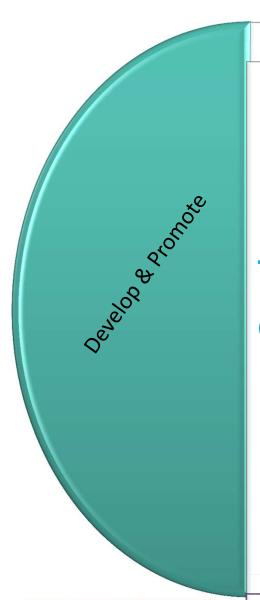
- ذليل تعليمات استيفاء الأسئلة
- ذليل الباحثة لإجراء المقابلات
- ذليل المنسقة حلقة عمل لتدريب الناحثات الميدانيات
 - ذليل الرموز وخطة تحليل مؤشرات العنف ضد المرأة
- يرنامج الرموز والتجليل لاستخراج مؤشرات الأمم المتحدة حوك العنف ضد المرأة



ملاحظة:

إِنَ تَعَذِرَ عَلَيْكَ قَرَاءَهُ النصوص العربية ضَمَن وَثَاثَقَ الَّ PDF ، يَجَبُ تَثْبِيتَ Arabic Transparent font على جهازك مِن أَجِل أَن تَكُونَ قَادِرا عَلَى قَرَاءَهُ الوَثَاثَقِ بَصُورَةُ سِلِمَةً

Regional Programme



Technical Guidelines

- Gender in MDGs 2009
- Regional Metadata Handbook
 2012-13, maintenance translation
- VAW Survey Tool kit 2012
- <u>Time Use Statistics- knowledge</u> sharing site
- •E-learning 2015 Guidelines:
- Developing GS Frameworks
- G2G Analysis 2015
- Gender in Policy

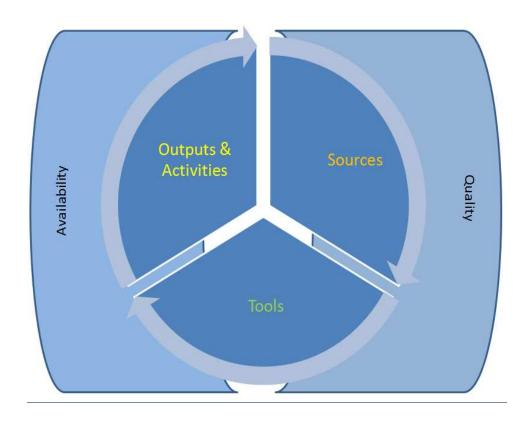
E-Learning

- Module 1 Gender Concepts
- Module 2 Gender Statistics
- Module 3 Gender Analysis in Policy
- Module 4 Engendering Sources
- Module 5 Gender Indicators
- Module 6 Presentation of GS
- Module 7 General to Gender Analysis (G2G)

Guidelines – Gender Statistics Framework

- (a) Importance of a framework
- (b) Developing a framework
- (c) Selecting indicators
- (d) Assessing quality & relevance
- (e) Maintenance

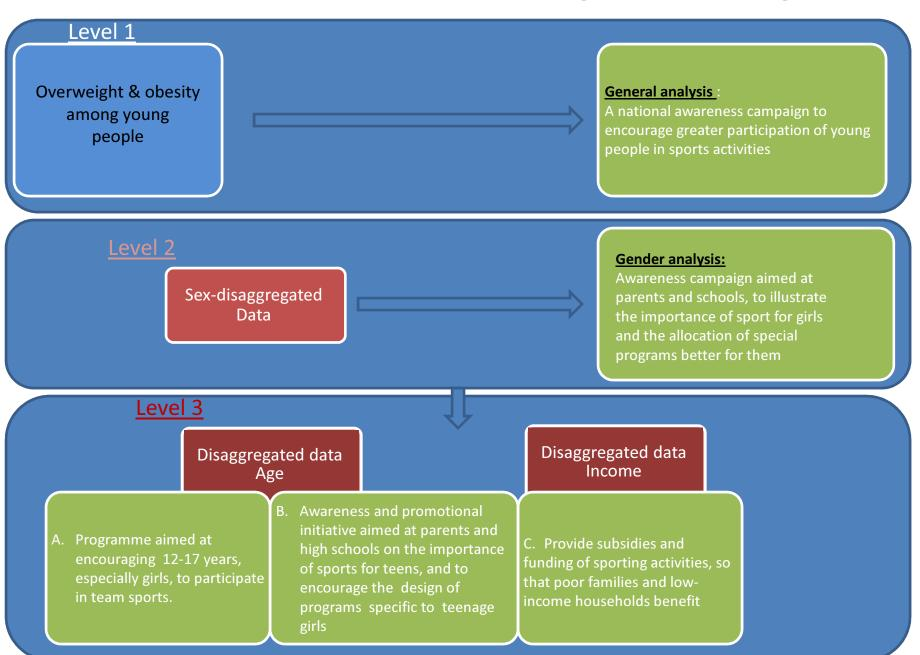
Framework Maintenance



E-Learning

- Module 1 Gender Concepts
- Module 2 Gender Statistics
- Module 3 Gender Analysis in Policy
- Module 4 Engendering Sources
- Module 5 Gender Indicators
- Module 6 Presentation of GS
- Module 7 General to Gender Analysis (G2G)

Guidelines – Gender Analysis in Policy

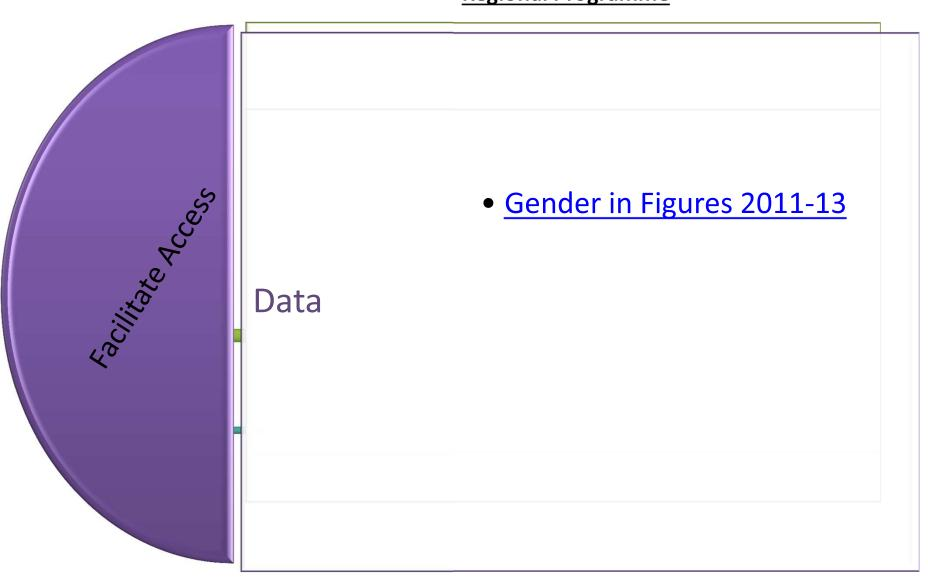


E-Learning

- Module 1 Gender Concepts
- Module 2 Gender Statistics
- Module 3 Gender Analysis in Policy
- Module 4 Engendering Sources
- Module 5 Gender Indicators
- Module 6 Presentation of GS
- Module 7 General to Gender Analysis (G2G)

Guidelines - G2G Analysis

- Statistical story
 - Goal/Target
 - Problem/challenge/gap
 - Indicators / definitions / sources disaggregated
 - Evidence– why? How?
 - Consequences
 - Impact
- Tables and charts







Gender in Figures



النوع الإجتماعي بالأرقام

ACKNOWLEDGMENTS

PREFACE

INTRODUCTION

TABLE OF CONTENTS

Chapter 1: HUMAN RIGHTS

Human rights conventions

Gender equality conventions

CEDAW

Societal institutions

Chapter 2: POPULATION DEMOGRAPHICS

Growth, youth and the elderly

Age groups

Head of household

Child and old-age dependency

Live births

Deaths

International migrants age

- 1 1 1 10 10

Women in international migration

International migrants population

2011	2013
٨	L.
),	I.
7	J.
<u>, </u>	

×	×
×	X New
X	×
×	×

X	
x	
X	
×	
×	
X	
X	
×	
×	

شكر وتقدير تمهيد مقدمة المحتويات

الفصل 1: حقوق الإنسان

المعاهدات الدولية لحقوق الإنسان

اتفاقيات المساواة بين الجنسين

انقاقية القضاء على جميع أشكال التمييز ضد المرأة

المؤسسات المحتمعية

الفصل 2: الخصائص الديموغرافية للسكان

النمو والشياب والمستون

الفئات العمرية

رب الأسرة المعيشية

إعالة الأطفال والمستين

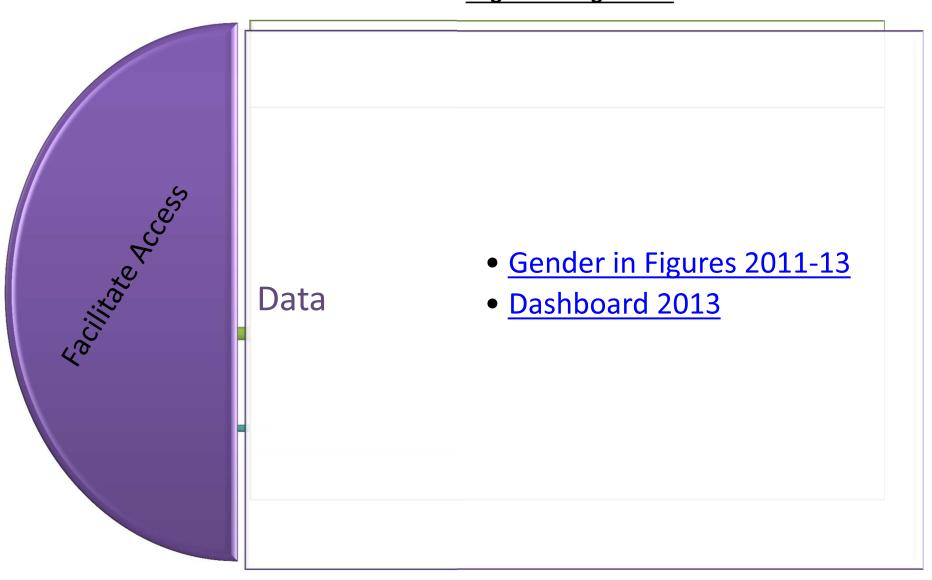
المواليد الأحياء

الوقيات

عمر المهاجرين الدوليين

النساء في الهجرة الدولية

سكان المهاجرين الدوليين ...





Arab Development Monitor for Societal Progress

United Nations
Economic and Social Commission for Western Asia

MDG COUNTRY PROFILE

YOUTH

GENDER

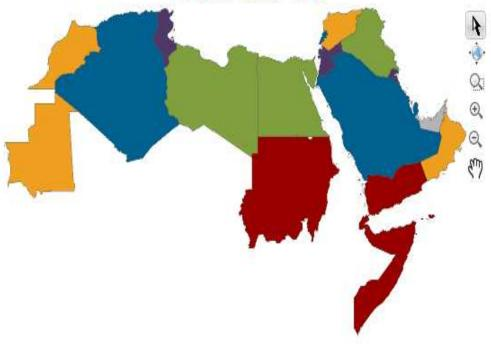
User Guide



Goal 1: Eradicate extreme poverty...

- 1.04 Growth rate of GDP per person employed, Percent, Total
- 1.05 Employment-to-population ratio, Percent, Total
- 1.06 Proportion of employed people living below \$1 (PPP) per day, Percent, Total
- 1.07 Proportion of own account and contributing family workers in total employment, Percent, Total
- 1.08 Prevalence of underweight (moderate and severe), Percent, Total <5 yr
- 1.09 Undernourished population, Percent, Total





1.7 - 3.3

3.4 - 5.3

5.4 - 7.

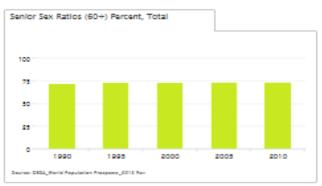
1 7.

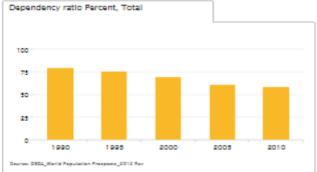
- 15.9

16.0 - 43.1

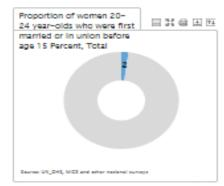
Missing Value

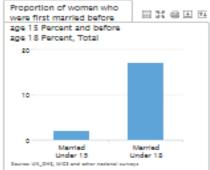
Demography

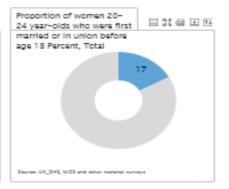




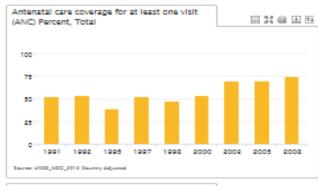
Girl-child

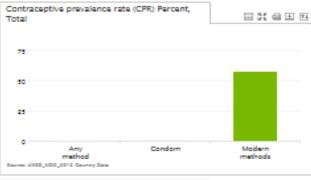






Health





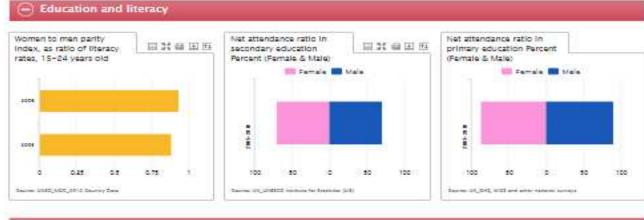
Unmet need for family planning Percent
(Total, Limiting, Spacing)

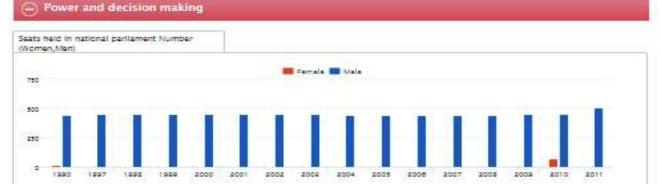
Total Spacing Umiting

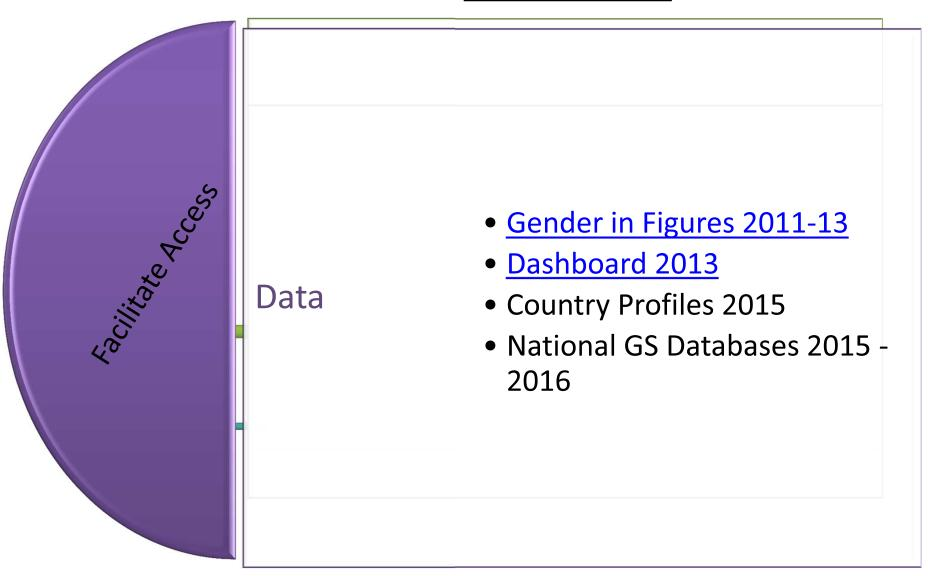
Lifetime risk of maternal death 교육 을 표 판

d/escwa/index.php/home/gender









Celebrate Success Stories

- ✓ e-Cataloge of Gender Statistics
 - Promote good national practices
 - Provide useful information on development stage
 - Plan future capacity building activities
 - Publications
 - Surveys
 - Gender Databases & Web
 - Meetings
 - Advocacy
- **✓** Ensaf Regional Newsletter on GS activities

Ensaf, is a collaborative effort between ESCWA and NSOs to produce the a newsletter in the Arabic Language that provides national and regional information on the latest activities and products related to promotion of equity through the production of gender statistics.

✓ Exhibition for National Publications



Arab Catalogue of Gender Statistics



The catalogue is a compilation of gender statistics related activities and outputs implemented by the Arab countries and the Statistics Division at the Economic and Social Commission for Western Asia(ESCWA).

The catalogue aims to promote good practices in compiling and disseminating gender statistics. It also gives incentives to countries to exert further effort towards improving gender statistics at the national level.

The catalogue serves as a strategic tool for ESCWA. It provides ESCWA with valuable information on the development stage of gender statistics at the country and regional levels. This information serves in the design of technical assistance missions to countries and the development and implementation of ESCWA Gender Statistical Programme (GSP) in the Arab region.

Country pages include information on the National Statistical Office and national gender focal points and information on national gender program, and related institutional and legal frameworks. It also provides a list of activities and outputs categorized as follows:

1. Publications:

Gender Statistics Publications

Statistical publications that highlight in comparative analysis the situation of women and men in a country.

Gender-focused publications

Analytical publications that focus on gender issues in different sectors such as women and men in economy, women in decision making, women in education etc.

Handbooks

Methodological publications that provide users with guidelines on collection and compilation of gender statistics.

Related Reports on Women

Reports published by women machinery or other institutes relating to women status with statistical information in relation to the Beijing Platform of Action and Convention on the Elimination of Women, etc...

2. Surveys:







Bahrain



Comoros



Djibouti



Egypt

raq



Jordan



Kuwait



Lebanon



Libya



Mauritania



Morocco

Oman



Palestine



Catar



Status of Man and Woman in Egypt

2009 (English and Arabic)

CAPMAS is pleased to issue a bulletin about "Status of Man & Woman in Egypt" for depicting a clear image about woman status compared to man in different fields and highlighting the relations, gaps and progress achieved towards equality as well as equality of opportunities between both in different social, economic and political fields. In addition, this bulletin presents a detailed data and indicators by sex about Status of Man & Woman in some important fields such as education, health, economic and political activity and violence against woman in a simplified manner for facilitating using such at all levels.



English: http://msrintranet.capmas.gov.eg/pls/educ/wom_man_e?lang=1&lname=

Arabic: http://www.capmas.gov.eg/pages_ar.aspx?pageid=503

Women and Men in Egypt: A Statistical Portrait (Updated Version),

2003 (English)

E/ESCWA/SDD/2003/30

Based on the original Arabic document, this publication contains updated information where possible addressing gender issues in Egyptian society. The booklet contains a wealth of information and data useful for policy makers and researchers interested in gender equality and women's empowerment. (English, 87 pgs)



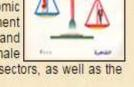
Electronic copy required

Women and Men in Egypt: A Statistical Portrait

decline in female political participation. (Arabic, 130 pgs)

2000 (Arabic)

This report was produced in Arabic by the National Planning Institute and the Central Agency for Public Mobilization and Statistics (CAPMAS) in collaboration with the Economic and Social Commission for Western Asia (ESCWA) and the United Nations Development Programme (UNDP). It highlights the most salient aspects in Egyptian demographics and socio-economic life, such as the prevalence of female illiteracy, rise in female unemployment, concentration of female workers employed in agriculture and services sectors, as well as the



Electronic copy required

Challenges

Challenges	What need to be done	Impact
We don't know what's available	 Assessments /data mining, Tiers /Frameworks/ Future Programs 	 Maximize on limited resources/ Improve availability, duplication & burden avoided
We don't have access to data	 Online dissemination user friendly, excel sheets, dbs, data management 	 Less respondent burden, duplication, improve accuracy, timeliness
We don't analyze with a gender perspective	 Shift from general analysis to gender analysis (G2G) 	 transparent evidence for gender issues
We don't know users' needs	 Role of Gender statistics in policy 	 Focused targeted programs and policies
We have no communication system	 gender statistics and metadata/ website 	 raise awareness, exchange knowledge, improve coherence

Concluding Remarks

- Network of IAEG GS plays an important role in development of gender statistics in the Arab countries
- ESCWA Gender Programme evolves in response to the national, regional and global needs
- Focus on concrete outcomes
- Combine practice with theory

Thank You